



# EUROBAROMETER 85.1 APRIL 2016



 $\bigcirc$ 

27.969 interviews

<u>\*\*</u>

09 - 18/04/2016 1.053 interviews 09 - 18/04/2016

SPAIN

**1. EXPECTATIONS REGARDING THE EU'S ACTIONS** 

### EXPECTATIONS TOWARDS THE EU FIGHT AGAINST TERRORISM

Methodology: face-to-face

| <ul> <li>And for each of the following, would you like the EU to intervene less than at present or more than at present?</li> <li>The fight against unemployment (%)</li> </ul> |      |    |  |  |
|---|------|----|--|--|
| More than at present  | EU28 | ES |  |  |
| Total   | 77   | 91 |  |  |
| 👬 Gender  |      |    |  |  |
| Male  | 76   | 91 |  |  |
| Female  | 78   | 90 |  |  |
| 🏦 Age   |      |    |  |  |
| 15-24   | 78   | 91 |  |  |
| 25-39   | 78   | 93 |  |  |
| 40-54   | 77   | 93 |  |  |
| 55+   | 76   | 87 |  |  |
| 😎 Education (End of)  |      |    |  |  |
| 15-   | 80   | 90 |  |  |
| 16-19   | 77   | 93 |  |  |
| 20+   | 76   | 94 |  |  |
| Still studying  | 78   | 90 |  |  |

Socio-demographic breakdown

QA11.13 And for each of the following, would you like the EU to intervene less than at present or more than at present? The fight against tax fraud (%)

| More than at present |      | <u>&amp;</u> |
|----------------------|------|--------------|
|                      | EU28 | ES           |
| Total                | 75   | 89           |
| 🛉 Gender             |      |              |
| Male                 | 76   | 91           |
| Female               | 74   | 87           |
| 🏭 Age                |      |              |
| 15-24                | 68   | 93           |
| 25-39                | 73   | 87           |
| 40-54                | 76   | 94           |
| 55+                  | 78   | 85           |
| 🗲 Education (End of) |      |              |
| 15-                  | 78   | 88           |
| 16-19                | 75   | 90           |
| 20+                  | 76   | 92           |
| Still studying       | 72   | 92           |

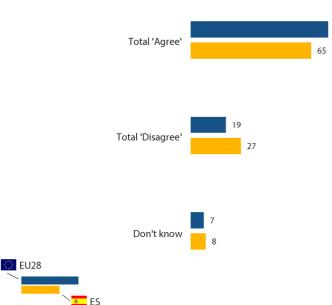
Socio-demographic breakdown

#### 2. WHAT BRINGS EUROPEANS TOGETHER IS MORE IMPORTANT THAT WHAT SEPARATES THEM

74

**QA9** Can you tell me whether you agree or disagree with the following statement: what brings the citizens of the different EU Member States together is more important than what separates them.





QA9 Can you tell me whether you agree or disagree with the following statement: what brings the citizens of the different EU Member States together is more important than what separates them.(%)

| Total 'Agree'        | EU28 | <mark>د</mark><br>ES |
|----------------------|------|----------------------|
| Total                | 74   | 65                   |
| 👬 Gender             |      |                      |
| Male                 | 74   | 69                   |
| Female               | 74   | 62                   |
| 🏛 Age                |      |                      |
| 15-24                | 80   | 67                   |
| 25-39                | 77   | 73                   |
| 40-54                | 74   | 69                   |
| 55+                  | 70   | 57                   |
| 😎 Education (End of) |      |                      |
| 15-                  | 63   | 56                   |
| 16-19                | 74   | 70                   |
| 20+                  | 80   | 72                   |
| Still studying       | 83   | 72                   |

Socio-demographic breakdown



# EUROBAROMETER 85.1 APRIL 2016





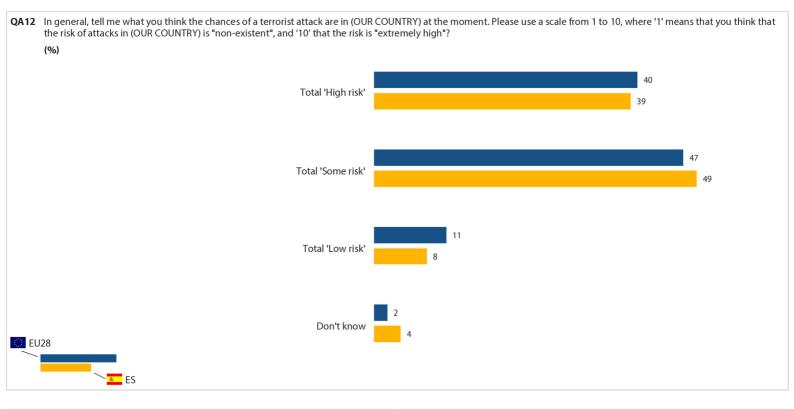
27.969 interviews 09 - 18/04/2016 1.053 interviews 09 - 18/04/2016

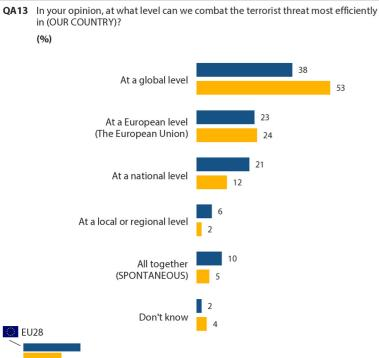
Methodology: face-to-face

**SPAIN** 

### EXPECTATIONS TOWARDS THE EU FIGHT AGAINST TERRORISM

### 3. THE FIGHT AGAINST TERRORISM





ES

QA13 In your opinion, at what level can we combat the terrorist threat most efficiently in (OUR COUNTRY)?
(%)

| At a European level<br>(The European Union) | $\langle \bigcirc \rangle$ | &  |
|---|----------------------------|----|
| (   | EU28                       | ES |
| Total                                       | 23                         | 24 |
| 🛉 Gender                                    |                            |    |
| Male  | 23                         | 23 |
| Female                                      | 23                         | 24 |
| 🛍 Age                                       |                            |    |
| 15-24                                       | 24                         | 26 |
| 25-39                                       | 24                         | 24 |
| 40-54                                       | 21                         | 22 |
| 55+   | 24                         | 25 |
| 🕏 Education (End of)                        |                            |    |
| 15-   | 24                         | 25 |
| 16-19                                       | 22                         | 23 |
| 20+   | 22                         | 23 |
|   | 26                         | 28 |



27.969 interviews

# EUROBAROMETER 85.1 APRIL 2016



